

22-23 Climate Survey for Campus-based Staff

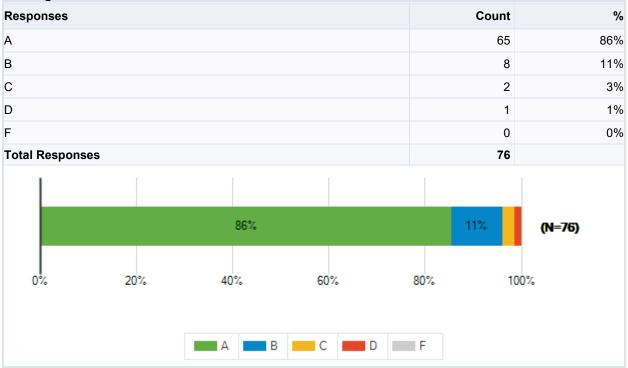
Survey Results

Lindsey Elementary

Lamar Consolidated ISD February 1 - 22, 2023



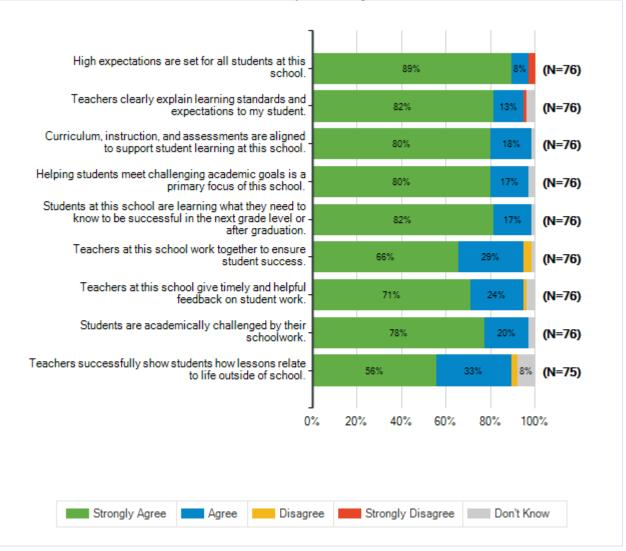
Students receive grades of A, B, C, D or F to report the quality of their work. What grade would you give the overall quality of the education at your school? On this scale, A represents outstanding, C is average and F is failing.



How strongly do you agree or disagree with each of the following statements?

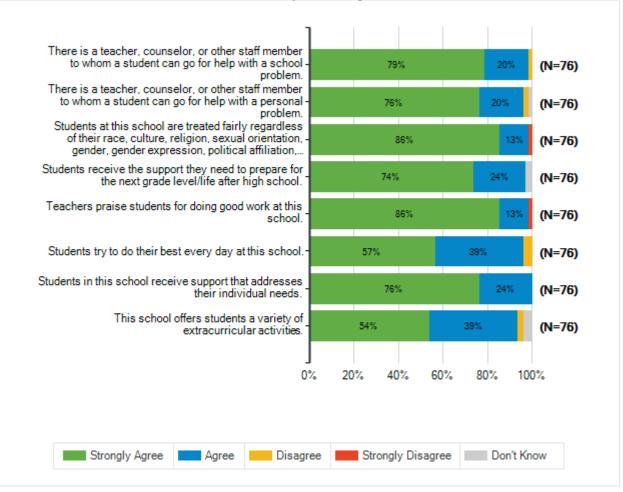
Below are statements about the quality of education your students receive at this school. As you respond, please think about your experiences this school year.

		Strongly Agree	Agree	Disagree	Strongly Disagree	Don't Know	Total Responses
	High expectations are set for	68	6	0	2	0	
(a)	High expectations are set for all students at this school.	89%	8%	0%	3%	0%	76
	Teachers clearly explain	62	10	0	1	3	
(b)	learning standards and expectations to my student.	82%	13%	0%	1%	4%	76
	Curriculum, instruction, and assessments are aligned to	61	14	0	0	1	
(c)	support student learning at this school.	80%	18%	0%	0%	1%	76
	Helping students meet	61	13	0	0	2	
(d)	challenging academic goals is a primary focus of this school.	80%	17%	0%	0%	3%	76
	Students at this school are learning what they need to	62	13	0	0	1	
(e)	know to be successful in the next grade level or after graduation.	82%	17%	0%	0%	1%	76
	Teachers at this school work	50	22	3	0	1	
(f)	together to ensure student success.	66%	29%	4%	0%	1%	76
	Teachers at this school give	54	18	1	0	3	
(g)	timely and helpful feedback on student work.	71%	24%	1%	0%	4%	76
	Students are academically	59	15	0	0	2	
(h)	challenged by their schoolwork.	78%	20%	0%	0%	3%	76
	Teachers successfully show	42	25	2	0	6	
(i)	students how lessons relate to life outside of school.	56%	33%	3%	0%	8%	75

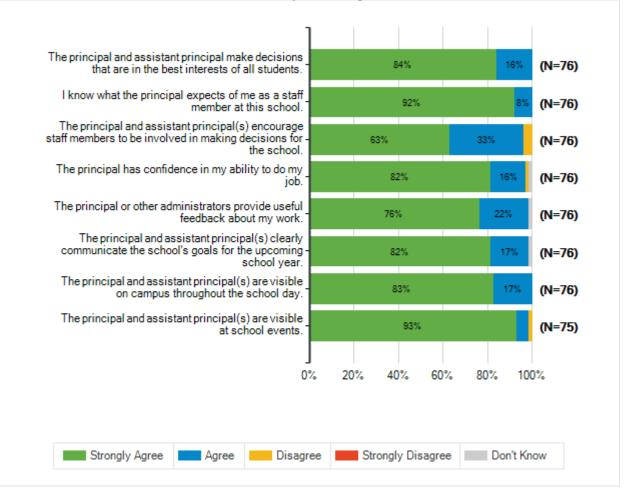


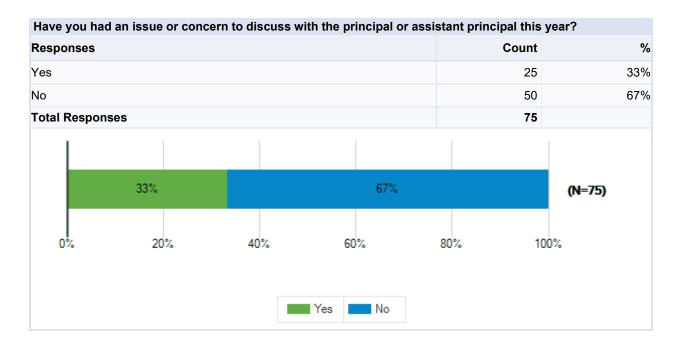
How strongly do you agree or disagree with each of the following statements?

	elow are statements about the ur experiences this school ye		udents rece	eive at school.	As you respo	ond, please thi	nk about
		Strongly Agree	Agree	Disagree	Strongly Disagree	Don't Know	Total Responses
	There is a teacher, counselor, or other staff member to	60	15	1	0	0	
(a)	whom a student can go for help with a school problem.	79%	20%	1%	0%	0%	76
	There is a teacher, counselor, or other staff member to	58	15	2	0	1	
(b)	whom a student can go for help with a personal problem.	76%	20%	3%	0%	1%	76
	Students at this school are treated fairly regardless of their race, culture, religion, sexual orientation, gender, gender expression, political affiliation, physical appearance or ability.	65	10	0	1	0	
(c)		86%	13%	0%	1%	0%	76
	Students receive the support they need to prepare for the	56	18	0	0	2	
(d)	next grade level/life after high school.	74%	24%	0%	0%	3%	76
	Teachers praise students for	65	10	0	1	0	
(e)	doing good work at this school.	86%	13%	0%	1%	0%	76
	Otudoute turi te de their heet	43	30	3	0	0	
(f)	Students try to do their best every day at this school.	57%	39%	4%	0%	0%	76
	Students in this school receive support that	58	18	0	0	0	
(g)	addresses their individual needs.	76%	24%	0%	0%	0%	76
	This school offers students a	41	30	2	0	3	
(h)	variety of extracurricular activities.	54%	39%	3%	0%	4%	76



	periences this school year.	Strongly	A	Discourse	Strongly	Denik Kasu	Total
		Agree	Agree	Disagree	Disagree	Don't Know	Responses
	The principal and assistant principal make decisions that are in the best interests of all	64	12	0	0	0	
a)	are in the best interests of all students.	84%	16%	0%	0%	0%	76
	I know what the principal	70	6	0	0	0	
(b)	expects of me as a staff member at this school.	92%	8%	0%	0%	0%	76
	The principal and assistant principal(s) encourage staff	48	25	3	0	0	
(c)	members to be involved in making decisions for the school.	63%	33%	4%	0%	0%	76
	The principal has confidence	62	12	1	0	1	
d)	in my ability to do my job.	82%	16%	1%	0%	1%	76
	The principal or other	58	17	0	0	1	
e)	administrators provide useful feedback about my work.	76%	22%	0%	0%	1%	76
	The principal and assistant principal(s) clearly	62	13	0	0	1	
(f)	communicate the school's goals for the upcoming school year.	82%	17%	0%	0%	1%	76
	The principal and assistant	63	13	0	0	0	
g)	principal(s) are visible on campus throughout the school day.	83%	17%	0%	0%	0%	76
	The principal and assistant	70	4	1	0	0	
h)	principal(s) are visible at school events.	93%	5%	1%	0%	0%	75



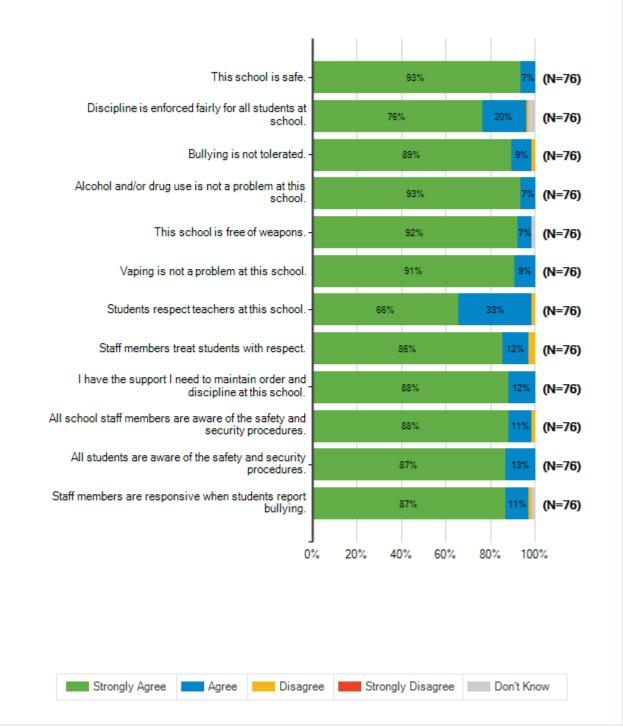


	ıbsp ıen you have had an issue o	r concern to	discuss wit	h a school ad	ministrator		
		Strongly Agree	Agree	Disagree	Strongly Disagree	Don't Know	Total Responses
		23	2	0	0	0	
(a)	he or she was available to talk to you.	92%	8%	0%	0%	0%	25
	he or she was courteous	20	4	1	0	0	
(b)	and listened to your concerns.	80%	16%	4%	0%	0%	25
	he or she responded to	21	3	1	0	0	
(c)	your concerns in a professional manner.	84%	12%	4%	0%	0%	25
		14	6	3	1	1	
(d)	he or she resolved your concerns.	56%	24%	12%	4%	4%	25
					<u> </u>		
	he or she w	as available to	o talk to you		92%	8% (N=25)
	he or she was cour	teous and liste	ened to your _ concerns.	4	80%	16% (N=25)
	he or she respor	ided to your co	oncerns in a nal manner.		84%	12%	N=25)
	he or sh	e resolved you	ur concerns	56%	249	% 12% (N=25)
			ر %0	20% 4	40% 60%	80% 100%	

How strongly do you agree or disagree with each of the following statements?

Below are statements related to family engagement. As you respond, please think about your experiences this school year. Strongly Strongly Total Agree Disagree Don't Know Disagree Agree Responses 38 30 7 1 0 I regularly communicate with (a) parents about their child's 76 50% 39% 1% 0% 9% academic achievements. 2 7 33 34 0 Parents support me when (b) addressing an academic 76 43% 3% 0% 9% 45% problem with their child. 7 31 37 1 0 Parents support me when (c) addressing a behavior 76 41% 49% 1% 0% 9% problem with their child. 48 23 0 0 5 Parent input about student (d) learning needs is respected 76 63% 0% 7% 30% 0% and valued at this school. 37 32 0 0 7 Parent input is used to (e) improve instruction at this 76 49% 42% 0% 0% 9% school. I regularly communicate with parents about their 50% 39% 9% (N=76) child's academic achievements. Parents support me when addressing an academic problem 43% 45% 9% (N=76) with their child. Parents support me when addressing a behavior problem 41% 49% 9% (N=76) with their child. Parent input about student learning needs is respected 63% 30% 7% (N=76) and valued at this school. Parent input is used to improve instruction at this 49% 9% 42% (N=76) school. 0% 20% 40% 60% 80% 100% Strongly Agree Strongly Disagree Don't Know Agree Disagree

		Strongly Agree	Agree	Disagree	Strongly Disagree	Don't Know	Total Response
		71	5	0	0	0	-
(a)	This school is safe.	93%	7%	0%	0%	0%	76
		58	15	1	0	2	
(b)	Discipline is enforced fairly for all students at school.	76%	20%	1%	0%	3%	76
		68	7	1	0	0	
(c)	Bullying is not tolerated.	89%	9%	1%	0%	0%	76
		71	5	0	0	0	
(d)	Alcohol and/or drug use is not a problem at this school.	93%	7%	0%	0%	0%	76
	T I - 1 - 6 - 6	70	5	0	0	1	
e)	This school is free of weapons.	92%	7%	0%	0%	1%	76
	Vaping is not a problem at this school.	69	7	0	0	0	
(f)		91%	9%	0%	0%	0%	76
	Studente respect to schere et	50	25	1	0	0	
(g)	Students respect teachers at this school.	66%	33%	1%	0%	0%	76
	Ctoff manual and tract at idents	65	9	2	0	0	
(h)	Staff members treat students with respect.	86%	12%	3%	0%	0%	76
	I have the support I need to	67	9	0	0	0	
(i)	maintain order and discipline at this school.	88%	12%	0%	0%	0%	76
	All school staff members are	67	8	1	0	0	
(j)	aware of the safety and security procedures.	88%	11%	1%	0%	0%	76
	All students are aware of the	66	10	0	0	0	
(k)	safety and security procedures.	87%	13%	0%	0%	0%	76
	Staff members are	66	8	1	0	1	
(I)	responsive when students report bullying.	87%	11%	1%	0%	1%	76



		Strongly Agree	Agree	Disagree	Strongly Disagree	Don't Know	Total Responses
	My instructional materials are	55	18	0	0	3	
a)	My instructional materials are in good condition.	72%	24%	0%	0%	4%	76
	I have the materials I need — such as textbooks, computers	50	19	5	1	1	
)	and visual aids — to effectively teach my classes.	66%	25%	7%	1%	1%	76
		66	7	3	0	0	
c)	My school is kept clean.	87%	9%	4%	0%	0%	76
	This school is well- maintained, with working air	62	12	1	1	0	
(k	conditioning and heat, adequate lighting, and well- kept grounds.	82%	16%	1%	1%	0%	76
	My instructional materi	ials are in goo	od condition	72	%	24%	(N=76)
	My instructional materi	_		72	%	24%	(N=76)
	computers and visual aids	- to effective	ely teach my - classes.	66%		25% 7%	(N=76)
		My school is	s kept clean		87%	9%	(N=76)
	This school is well-ma conditioning and he	intained, with at, adequate I well-ke	working air lighting, and - ept grounds.		82%	16%	(N=76)
			0%	20% 4	40% 60%	80% 100%	

		Strongly Agree	Agree	Disagree	Strongly Disagree	Don't Know	Total Responses
	Collaboration is encouraged	61	14	1	0	0	
(a)	among teachers and staff at this school.	80%	18%	1%	0%	0%	76
	I feel respected and	60	14	1	0	0	
(b)	supported by the principal and other administrators at this school.	80%	19%	1%	0%	0%	75
	I feel respected and	51	16	7	1	1	
(c)	supported by other teachers at this school.	67%	21%	9%	1%	1%	76
		51	24	1	0	0	
(d)	I enjoy working at this school.	67%	32%	1%	0%	0%	76
	-	at	this school.	8	1076	18%	N=/6)
	Collaboration is encouraged	at	this school.	8	0%	18% (N=76)
	I feel respected and supp other adn	ninistrators at	this school.	8	0%	19% (N=75)
	I feel respected and supp	orted by other	teachers at this school.	67%		21% 9% (N=76)
	l enj	oy working at	this school	67%		32%	N=76)
			0%	20% 4	0% 60%	80% 100%	

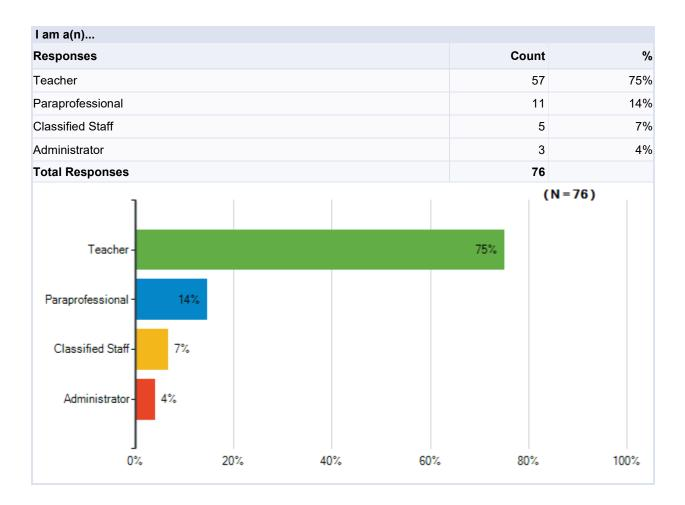
		Strongly Agree	Agree	Disagree	Strongly Disagree	Don't Know	Total Responses
	There is someone I can go to in my department/school to	58	15	3	0	0	
a)	help me with a school problem.	76%	20%	4%	0%	0%	76
	There is someone I can go to	46	20	5	2	3	
c)	in my school/district to help me with a personal problem.	61%	26%	7%	3%	4%	76
	My principal/direct supervisor	46	25	3	2	0	
c)	interacts with me on a regular basis.	61%	33%	4%	3%	0%	76
	My principal/direct supervisor	49	27	0	0	0	
d)	is available when needed.	64%	36%	0%	0%	0%	76
		46	24	5	1	0	
€)	I ask for help when I need it.	61%	32%	7%	1%	0%	76
	There is someone I can go to to help n	in my departr ne with a scho	nent/school _ ool problem.	70	5%	20%	(N=76)
	There is someone I can go help me	to in my schoo with a person		61%		26% 7%	(N=76)
	My principal/direct supervi			61%		33%	N-76)
		rej	gular basis. T	01/8		3378	N=76)
	My principal/direct sup	oervisoris ava	ilable when needed.	64%		36% ((N=76)
	l as	sk for help wh	en Ineedit	61%		32% 7%	(N=76)
			Г				
			0%	20% 4	10% 60%	80% 100%	

How strongly do you agree or disagree with each of the following statements?

Below are additional statements about the professional development you have received throughout your time with Lamar CISD. Strongly Strongly Total Agree Disagree Don't Know Disagree Agree Responses 35 31 6 3 1 LCISD offers quality (a) professional development 76 46% 41% 8% 1% 4% opportunities. I have been provided with professional development 37 31 6 1 1 (b) opportunities and/or training to meet the current 76 49% 41% 8% 1% 1% requirements and expectations of my job. 0 0 3 43 30 I feel prepared to meet the (c) 76 needs of my students. 0% 0% 57% 39% 4% 46 25 2 0 2 I am provided resources to (d) meet the needs of my 75 61% 33% 3% 0% 3% students. LCISD offers quality professional development 46% 41% (N=76) opportunities. I have been provided with professional development opportunities and/or training to meet the current -49% 41% 89 (N=76) requirements and expectations of my job. I feel prepared to meet the needs of my students. -57% 39% (N=76) I am provided resources to meet the needs of my 61% (N=75) students. 0% 20% 40% 60% 80% 100% Strongly Agree Disagree Strongly Disagree Don't Know Agree

		8,				the following s	statements
		Strongly Agree	Agree	Disagree	Strongly Disagree	Don't Know	Total Response
	All students have equitable	52	20	0	2	2	
(a)	access and opportunity to succeed.	68%	26%	0%	3%	3%	76
	The district distributes	37	19	2	2	16	
b)	resources equitably to all schools in the district.	49%	25%	3%	3%	21%	76
	The district equitably represents students and	48	21	0	2	5	
c)	families of diverse backgrounds.	63%	28%	0%	3%	7%	76
	The district treats students	50	20	0	2	4	
d)	equitably.	66%	26%	0%	3%	5%	76
	Curriculum materials are	40	26	3	2	5	
e)	culturally diverse.	53%	34%	4%	3%	7%	76
	All students have equitable	access and o					
			succeed.	68%		26% (N=76)
	The district distribute	s resources eo schools in		687 49%	25%		N=76) N=76)
	The district equitab	schools i	quitably to all n the district. ⁻ students and			21% (
	The district equitab familio	schools in ly represents s	uitably to all n the district. students and ackgrounds.	49%		21% (28% 7% (N=76) N=76)
	The district equitab familio	schools in ly represents s as of diverse b	uitably to all n the district. students and ackgrounds.	49% 63%		21% (28% 7% (N=76)
	The district equitab familio	schools in ly represents s es of diverse b et treats studer	quitably to all n the district. students and ackgrounds. nts equitably	49% 63%	25%	21% (28% 7% (26% (N=76) N=76)
	The district equitab familie The distric	schools in ly represents s es of diverse b et treats studer	quitably to all n the district. students and ackgrounds. nts equitably rally diverse	49% 63% 66% 53%	25%	21% (28% 7% (26% (% 7% (N=76) N=76) N=76) N=76)
	The district equitab familie The distric	schools in ly represents s es of diverse b et treats studer	quitably to all n the district. students and ackgrounds. nts equitably	49% 63% 66% 53%	25%	21% (28% 7% (26% (N=76) N=76) N=76) N=76)

		Strongly Agree	Agree	Disagree	Strongly Disagree	Don't Know	Total Responses
	School leaders and staff at my student's school are	63	10	0	1	2	
(a)	welcoming to families of all cultures.	83%	13%	0%	1%	3%	76
	School leaders and staff at my student's school are	64	10	0	1	1	
b)	welcoming to families of all economic backgrounds.	84%	13%	0%	1%	1%	76
	School leaders and staff at my student's school are	64	10	0	1	1	
(c)	welcoming to families of all races/ethnicities.	84%	13%	0%	1%	1%	76
	School leaders and staff at my student's school are	63	11	0	1	1	
(d)	welcoming to families of all religions.	83%	14%	0%	1%	1%	76
	School leaders and staff at my student's school are	64	10	0	1	1	
e)	welcoming to families who speak languages other than English.	84%	13%	0%	1%	1%	76
	School leaders and staff welcoming	at my student's g to families of	s school are _ all cultures.		83%	13% (N=76)
	School leaders and staff welcoming to families of a	at my student's	s school are		84%	13%	(N=76)
	- 						
	School leaders and staff welcoming to famil	at my students ies of all races	s school are /ethnicities.	84%		13% ((N=76)
	School leaders and staff welcoming	at my student's to families of a			83%	14% ((N=76)
	School leaders and staff welcoming to families who sp				84%	13%	(N=76)
]	2007	0% 00%	00% 100%	
			0%	\$ 20% 4	10% 60%	80% 100%	,

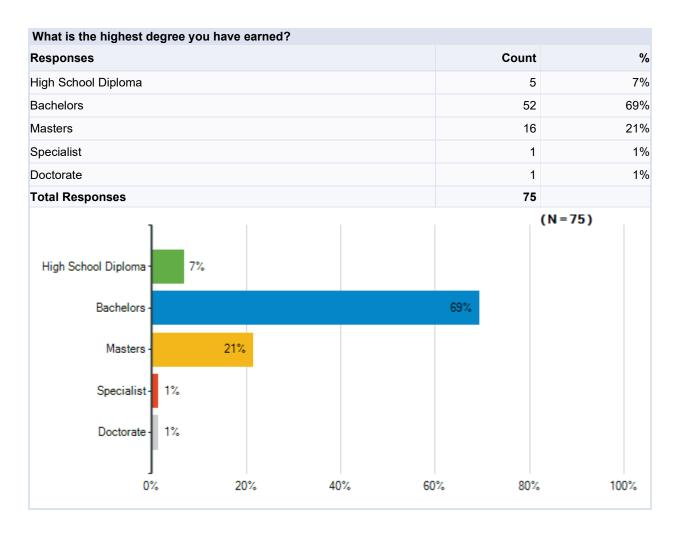


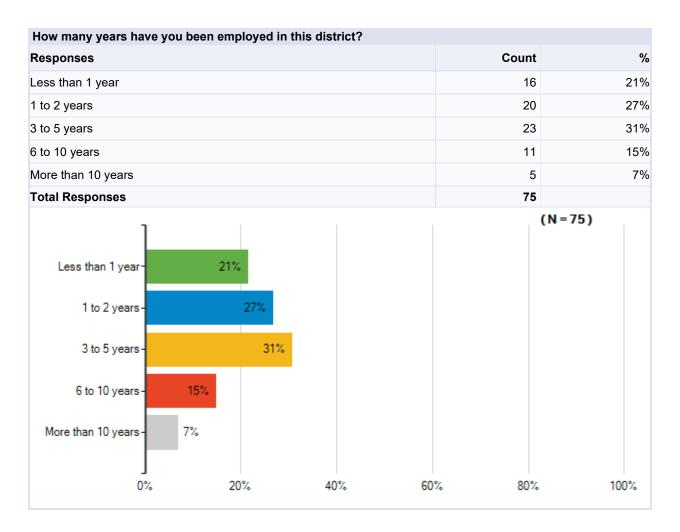
Responses				Count	%
Pre-Kindergarten				8	15%
Kindergarten				16	29%
Grade 1				20	36%
Grade 2				18	33%
Grade 3				16	29%
Grade 4				16	29%
Grade 5				18	33%
Grade 6				0	0%
Grade 7				0	0%
Grade 8				0	0%
Grade 9				0	0%
Grade 10				0	0%
Grade 11				0	0%
Grade 12				1	2%
Total Unique Responses				55	
Total Responses				113	
Pre-Kindergarten - Kindergarten - Grade 1 - Grade 2 - Grade 3 - Grade 4 - Grade 5 - Grade 6 - 0% Grade 7 - 0% Grade 8 - 0% Grade 9 - 0% Grade 10 - 0% Grade 11 - 0%	29%	-		(N = 5	(כ
Grade 12 - 2%	20%	40%	60%	80%	100%

Note: Multiple answers per participant possible. Percentages added may exceed 100 since a participant may select more than one answer for this question.

Responses			Count	%
Language Arts			38	68%
Mathematics			36	64%
Science			34	619
Social Studies			36	64%
Foreign Languages			1	29
Art, Music, Other Performing Arts			3	5%
Special Education			6	119
English Language Learners			6	11%
Physical Education			0	0%
Career/Vocational			0	0%
Not Applicable			1	2%
Other (Please specify)			2	4%
Total Unique Responses			56	
Total Responses			163	
1			(N=56	5)
Language Arts -		68%		
Mathematics -		64%		
Science-		61%		
Social Studies		64%		
Foreign Languages - 2%				
Art, Music, Other Performing Arts - 5%				
Special Education - 11%				
English Language Learners - 11%				
Physical Education - 0%				
Career/Vocational - 0%				
Not Applicable - 2%				
Other (Please specify) - 4%				
J				

Note: Multiple answers per participant possible. Percentages added may exceed 100 since a participant may select more than one answer for this question.





Which of the following best descr	ibes your rac	e/ethnicity?					
Responses					Count	%	
Asian					1	1%	
Native Hawaiian or Pacific Islander					0	0%	
Black or African American					2	3%	
Multi-Racial					1	1%	
Hispanic or Latino					14	19%	
White					57	76%	
American Indian and Alaska Native					0	0%	
Total Responses					75 (N=75)		
Asian - Native Hawaiian or Pacific Islander - Black or African American- Multi-Racial - Hispanic or Latino- White - American Indian and Alaska Native -	3% 1% 19%				76%		
د 0	% 20	0%	40%	60%	80%	100%	